

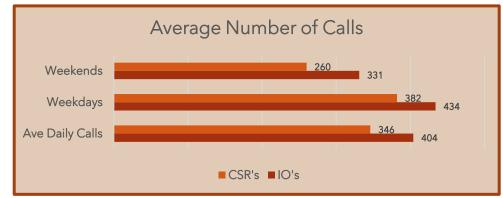


Phone Stats:

	TARTA IOs	CSRs						
Total Calls	12,112	10,381						
Difference from October	-310 (-2%)	-1,615 (-13%)						
Lost Calls	610	427						
% Lost Calls	5%	4%						



Both IOs and CSRs handle Flex calls



🚹 Ridership Stats:

	TARTA Fixed**	Flex Riders	Flex Trips	TARTA Move Riders*	TARTA Move Trips*	
Total Rides	183,822	4,613	4,308	20,910	15,571	
Difference from Oct.	-4,821 (-3%)	-232 -220 (-5%) (-5%)		-2,138 (-9%)	-1,812 (-10%)	
November 2023	151,166	2,558	2,437	18,992	15,700	
Weekday Average	7,119	173	164	n/a	778	

*Includes TARTA Move, VIA, MN, TLC - 61% TARTA Move)

** Fixed route totals include Flex and Walleye Shuttle

ADA Applications - TARTA Move

	New	Recert	Baby & Me
Totals	35	29	6
Difference from Oct.	-45	-29	-11

Fixed Route Top Performers

Route #	November Riders	Difference From Oct.	Weekday Average
2	24,965	-2,000 (-7%)	973
19	15,393	-1,785 (-10%)	617
5	14,702	-2,733 (-16%)	578
31	13,913	-947 (-6%)	555

Reduced Fare Applications - November

Received	54				
Completed	52 (96%)				
Pending	2				



Walleye Shuttle Ridership November 2024

Location	Nov. 2	Nov. 9	Nov. 23
Miracle Mile - In	11	13	7
Miracle Mile - Out	14	13	5
Sylvania - In	9	0	4
Sylvania - Out	5	0	4
Waterville - In	10	5	9
Waterville - Out	5	4	9
Maumee - In	3	5	3
Maumee - Out	3	5	3
Oregon - In	4	6	3
Oregon - Out	4	6	2
Totals:	68	57	49
Grand Total:	174		



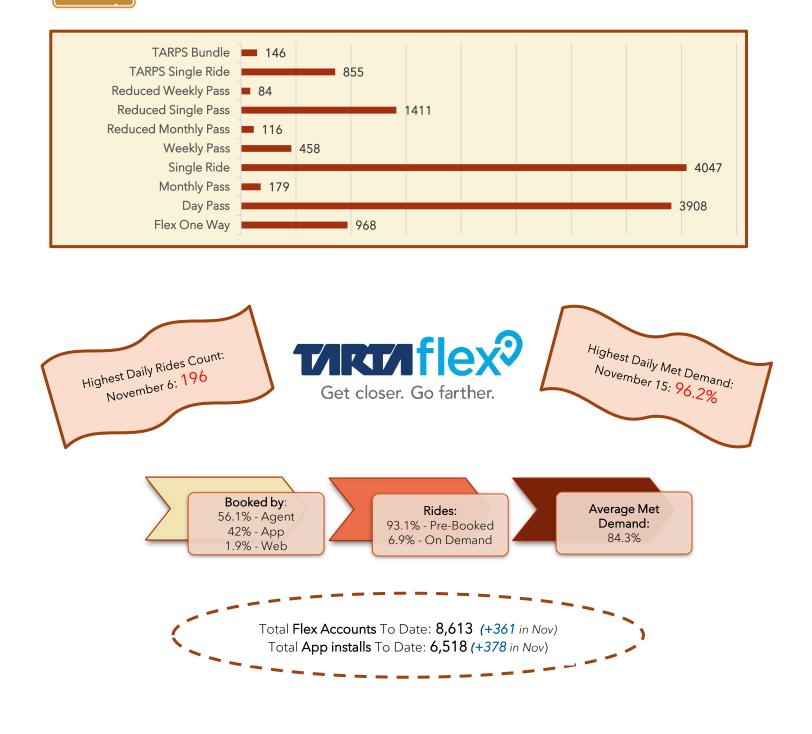
Ridership by Area

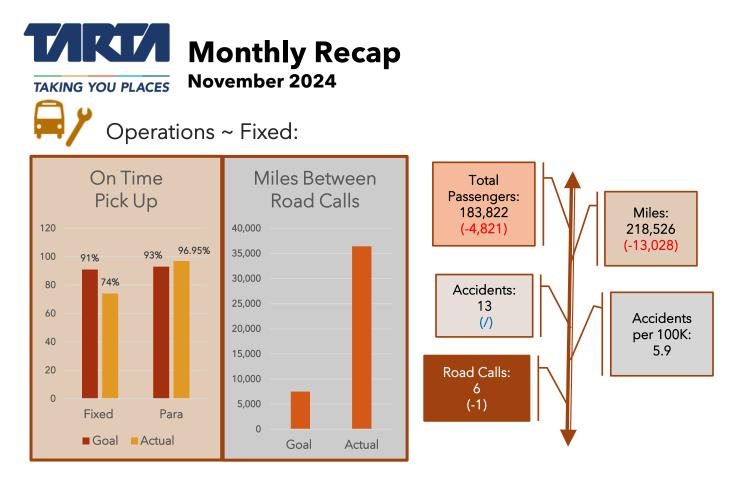
January ~ November 2024

	Fixed Route Lines		TARTA MOVE					
Route	Description	Riders	Pickup Zipcode	City	Trips			
2	Flower Hospital via Toledo Hospital to Oregon	236,961	43615	Toledo/Ottawa Hills/Sylvania Township	25,392			
5	Flower Hospital/ Walmart via Dorr	165,327	43614	Toledo	21,345			
19	Franklin Park Mall via Cherry/ Sylvania Ave	155,591	43607	Toledo	18,958			
31	UTMC or Maumee via Glendale	154,328	43606	Toledo/Ottawa Hills	13,409			
32	Holland/Spring Meadows via South/Airport	108,632	43613	Toledo	11,273			
15	Meijer Alexis via Suder or Summit	100,424	43612	Toledo	10,811			
22	Franklin Park Mall/ UT Campus/Bancroft	91,876	43537	Maumee	10,457			
17	Miracle Mile-LeGrange/Bennett or Eleanor	89,499	43623	Sylvania Township/Toledo	9,683			
16	Meijer Alexis via Manhattan	85,036	43609	Toledo	9,113			
26	Miracle Mile via Berdan or Lewis	83,713	43604	Toledo	8,862			
14	Hollywood Casino/East Broadway	83,645	43560	Sylvania	8,225			
20	Franklin Park Mall or Meijer via Central Ave	81,246	43608	Toledo	6,103			
10	Rossford Meijer/Amazon via Hollywood Casino	80,679	43605	Toledo/Oregon/Northwood	5,530			
27	Walmart or South Ave via Nebraska or Hill	75,507	43611	Toledo	4,189			
33	UTMC Via Indiana/Junction/Arlington	56,629	43620	Toledo	3,589			
34	UTMC via western/Detroit/Byrne	53,798	43617	Sylvania Township/Toledo	1,979			
12	Birmingham via Main/Starr/Front	52,521	43616	Toledo/Oregon	1,905			
3	Franklin Park Mall/ VA Clinic Crosstown	32,486	43460	Rossford	1,714			
52	Franklin Park Mall-Secor	13,906	43528	Sylvania/Holland	1,686			
51	Franklin Park Mall-Talmadge (ended Jan. 6)	109	43610	Toledo	1,564			
			43551	Rossford/Perrysburg	356			
			43566	Waterville	218			
			43619	Toledo/Oregon/Northwood	20			
			48182	Monroe County, MI	2			
			43659	Toledo	1			
			43542	Monclova	-			
		1,801,913			176,384			



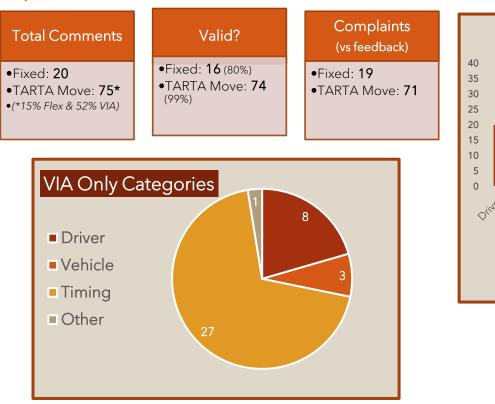
EZFare Passes Sold ~ November 2024

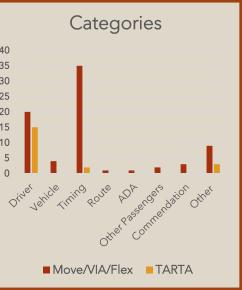






Complaints/Feedback:







Monthly Recap November 2024

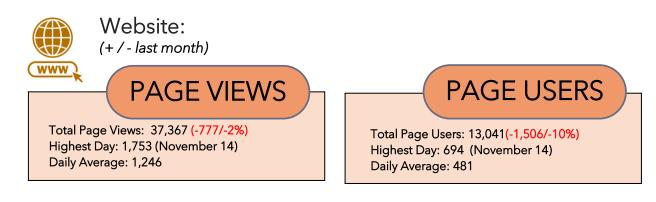
TAKING YOU PLACES

Social Media Impacts:

(+/-	last month)			
\mathbb{X}	38 Total Posts (-11/-22%)	2,390 Impressions* (-1,750/-42%)	73 Engagements** (-53/-42%)	2 Post Link Clicks (-21/-91%) 0 New Followers
f	45 Total Posts (-9/-17%)	42,000 Impressions (-2,400/-6%)	3,550 Engagements (+1,480/+71%)	179 Video Views 14 New Followers
Ø	80 Total Posts (+13/+19%)	4,760 Impressions (+900/+23%)	388 Engagements (+92/+31%)	10 New Followers
in	36 Total Posts (-8/-18%)	5,680 Impressions (-1,640/-22%)	1,030 Engagements (-100/-9%)	774 Post Link Clicks (-6/-0.7%) 28 New Followers

Note: Social Media Impacts are now based on data and reports we obtain via our subscription with Meltwater. *Impression= Total number of times the media object has been seen

**Engagement= Total number of times users liked, commented, and saved the posts





- Email Outreach:
 - November 7: Community Update One Week Away Open Rate 26%/Click Rate 1% 0
 - November 14: Community Update Post Game Open Rate 27%/Click Rate 2% 0
- Paid Advertisements:
 - Franklin Park Mall \circ
 - Wall/Banner outside cinema .
 - Toledo Blade 0
 - Walleye Shuttle
 - Toledo Streets 0
 - General Service Full page •
 - WTVG 0
 - Walleye Shuttle



November 2024

TAKING YOU PLACES



Media Coverage Report: (Compiled in-house)

Date	What	Where					
11/5/24	Election Day Coverage	WTVG					
11/10/24	Bus driver commended for spotting, protecting wandering toddler	The Blade					
11/12/24	Community Update focuses on disability advocacy	City Paper					
11/14/24	Ohio's Toledo Area Regional Transit Authority launching account-based ticketing with EZFare	Masabi					
11/14/24	1/14/24 TARTA talks "bus rapid transit," new payment system, paratransit rebranding						
11/15/24	Toledo's transit authority launches account-based ticketing	SmartCities					
11/15/24	Fare collection updates: Metro Transit, PNAYNJ, Metrolink, TARTA	Mass Transit					
11/18/24	Biz Briefs: Genfare, STV and Masabi	Metro Magazine					
11/18/24	New TARTA Card brings fare capping to NW Ohio	WTVG					
11/18/24	New TARTA Card brings fare capping to NW Ohio	MSN					
11/18/24	Fare capping now available to frequent TARTA riders	The Blade					
11/19/24	City of Toledo prepares for grant opportunities under new federal administration	The Blade					
11/20/24	Fare collection updates for LYNX and TARTA	Mass Transit					
11/21/24	TARTA announces plans for next year	Sojourner's Truth					
11/25/24	City asking for public input ahead of Junction, Englewood and Uptown improvements	WTOL					
11/26/24	TARPS rebrands to TARTA Move	Metro Magazine					
11/27/24	TARTA launches paratransit services rebrand campaign	Mass Transit					



Monthly Recap November 2024

TAKING YOU PLACES

Community Events/Press Conferences/Special Events:

- November 1 Owens Community College President's Podcast with Laura Koprowski
- November 4 Travel Training For Advocating For Opportunity Group
- November 5 Fare Free for Election Day
- November 11 Presentation to Ottawa Hills Council
- November 12 Maumee Business Expo Transportation Sponsor
- November 14 TARTA Community Update Event: Transforming the Region Through Transit
- November 14 Mobility Round Table with Anna Zivarts and co-hosted by Councilmembers and the **Toledo Design Collective**
- November 15 Disability Round Table with Anna Zivarts and co-hosted by Tim Teggy and Justin Moor.
- November 15 Mobility Presentation at Renaissance Senior Apartments
- November 16 The Blade Holiday Parade
- November 18, 19, 20 OPTA Annual Conference
- November 25 Travel Training at Greater Toledo Newcomer Center

HUB OF **H**⁽⁾**pe** Hub of Hope Events:

November 5 - Care Source

November 19 - Sun Federal Credit Union

	т	· · · · ·						Yeste	rday		Last 7 days		Last	4 weeks
	Tran	sit Ap	ops	Downloa	ıds			8 -20.0	0%		56 -20.00%		318	
- Comment				Users				275 -2	.14%		747 -0.13%		1,534	Ļ
				Sessions	9			1,475	+3.87%		8,910 -9.87%		41,05	3
	Decembe nber 2024		4 for	Sessions	s / users			5.364	+6.14%		11.928 -9.75%		26.76	12
Downlo	ads Las	t month			•									
20 15 10 5														
Nov 03	Tue 05	Thu 07	Sat 09	Mon 11	Wed 13	Fri 15	Nov 17	Tue 19	Thu 21	Sat 23	Mon 25	Wed 27	Fri 29	December
Users (Last mont	h		-										
300 200														
100														
Nov 03	Tue 05	Thú 07	Sat 09	Mon 11	Wed 13	Fri 15	Nov 17	Tue 19	Thu 21	Sat 23	Mon 25	Wed 27	Fri 29	December



Most Popular Lines Viewed:

Line	Views ~	Clicks		
2 Flower Hospital-Oregon	19,751	2,920		
19 Franklin Park Mall via Sylvania Ave	17,343	1,344		
20 Franklin Park via Central / Franklin	17,173	1,107		
22 Franklin Park Mall via Bancroft	16,891	1,657		
26 Miracle Mile via Douglas	16,037	1,249		
31 Detour UTMC via Glendale	16,009	1,332		
5 Detour Flower Hospital via Dorr St.	14,965	1,377		
32 Detour Holland / Spring Meadows via S / Airport	14,606	1,608		
27 Detour Central Walmart via Hill	14,552	729		
17 Detour Miracle Mile via Lagrange / Bennett	14,487	1,322		
33 UTMC via Indiana / Junction / Detroit	13,902	919		
34 UTMC via Western / Detroit / Byrne	13,498	596		
3 Franklin Park Mall via VA Clinic	11,309	762		
16 Meijer Alexis via Manhattan	9,148	831		
52 Franklin Park Mall via Tremainsville	8,748	207		
14 Hollywood Casino / East Broadway	8,716	638		
10 Rossford Meijer via Amazon Rossford	8,333	1,082		
12 Birmingham via Main / Starr / Front	8,249	379		
15 Meijer Alexis via Suder	8,058	775		